

Financial results: Q2 of 2022-23

September 30, 2022







Disclaimer

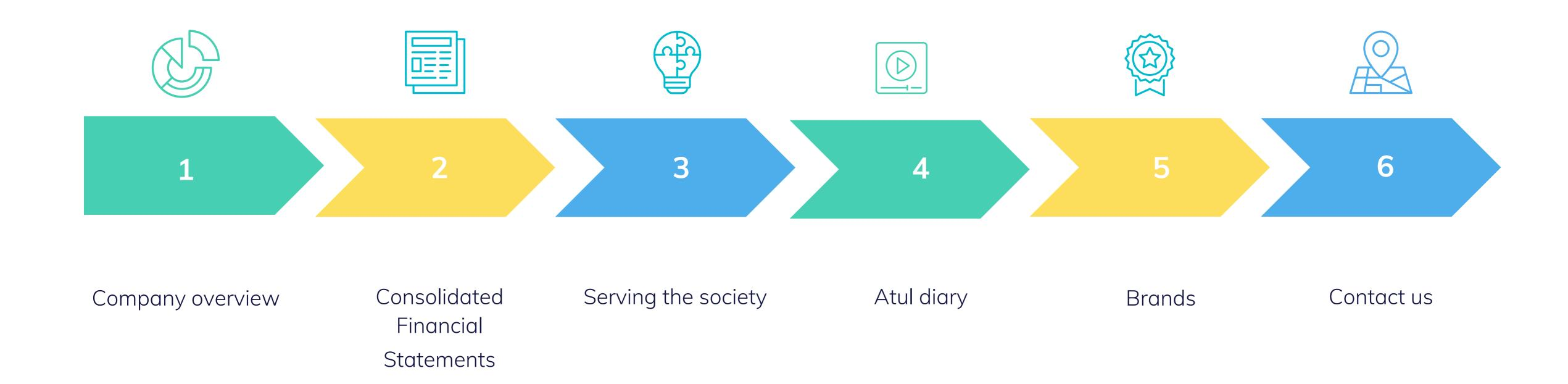
Atul Ltd (Atul) may, from time to time, make written and oral forward looking statements, in addition to the statements contained in the filings of the Company with BSE Ltd and National Stock Exchange of India Ltd, and our reports to shareholders. The Company does not undertake to update any forward-looking statements that may be made from time to time by or on behalf of it.

All information contained in this presentation have been prepared solely by Atul. The Company does not accept any liability whatsoever for any loss, howsoever, arising from any use or reliance on this presentation or its contents or otherwise arising in connection therewith.





Index







Group entities





Atul Bioscience Ltd









Atul Ltd











Atul Brasil Quimicos Ltda



Atul China Ltd















Atul Foundation

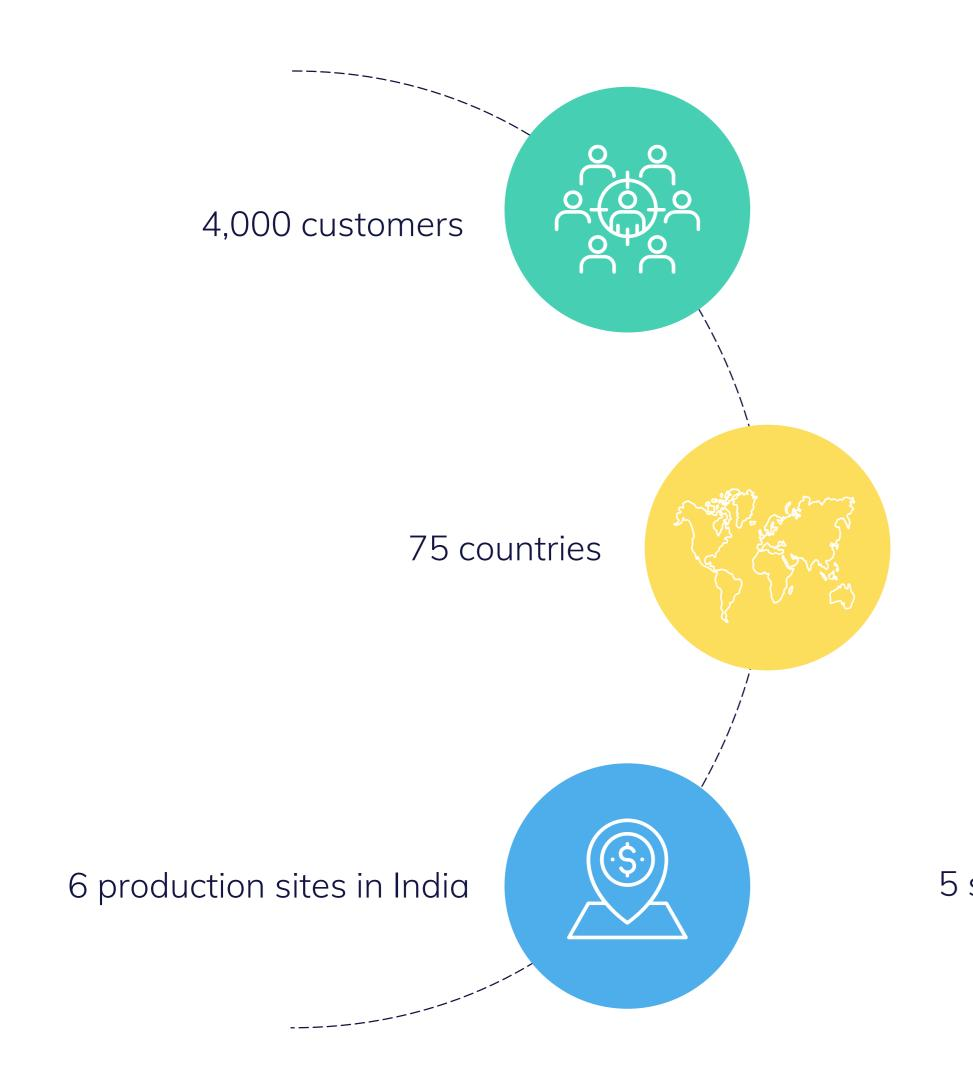


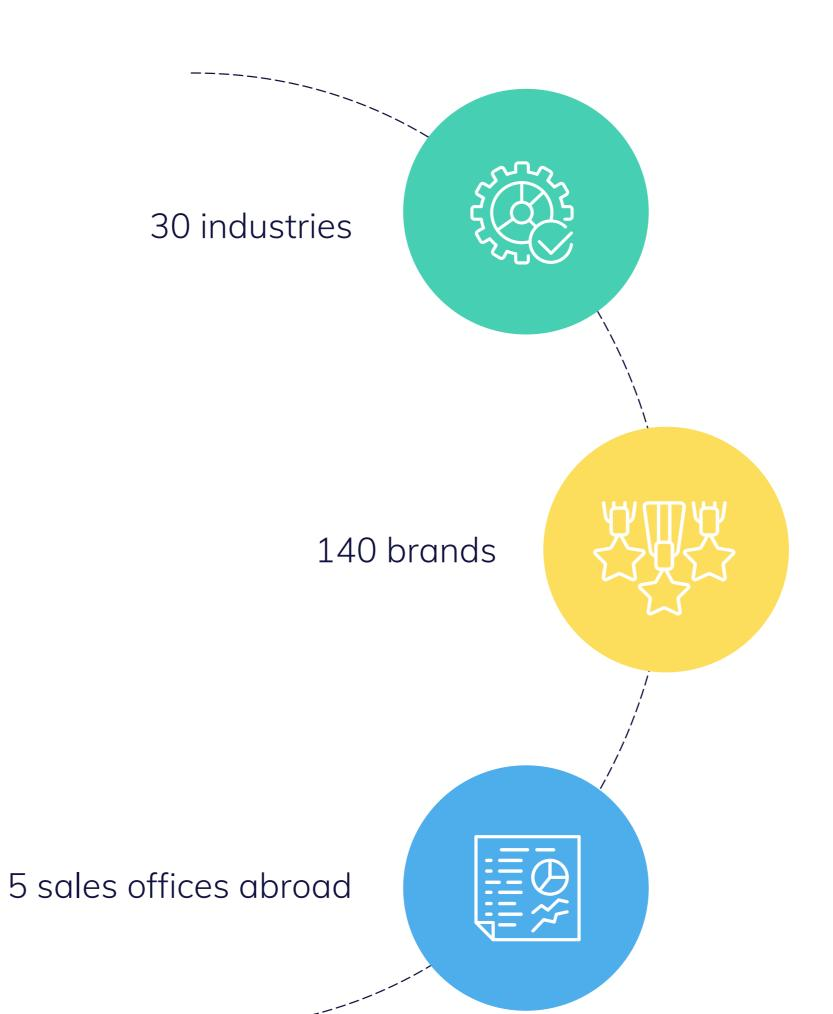


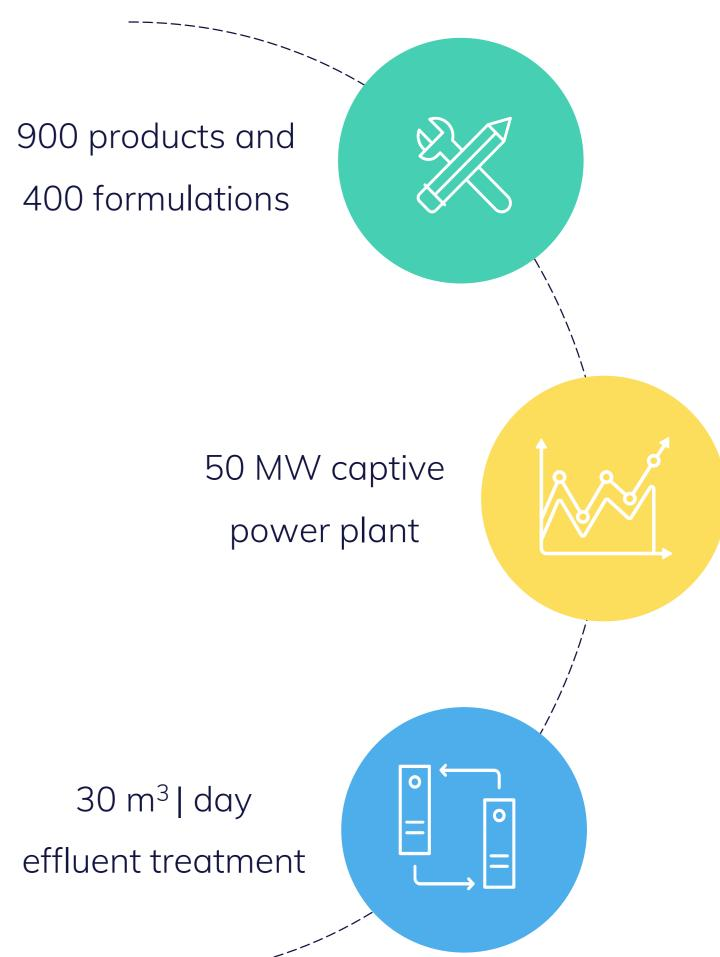




Company profile



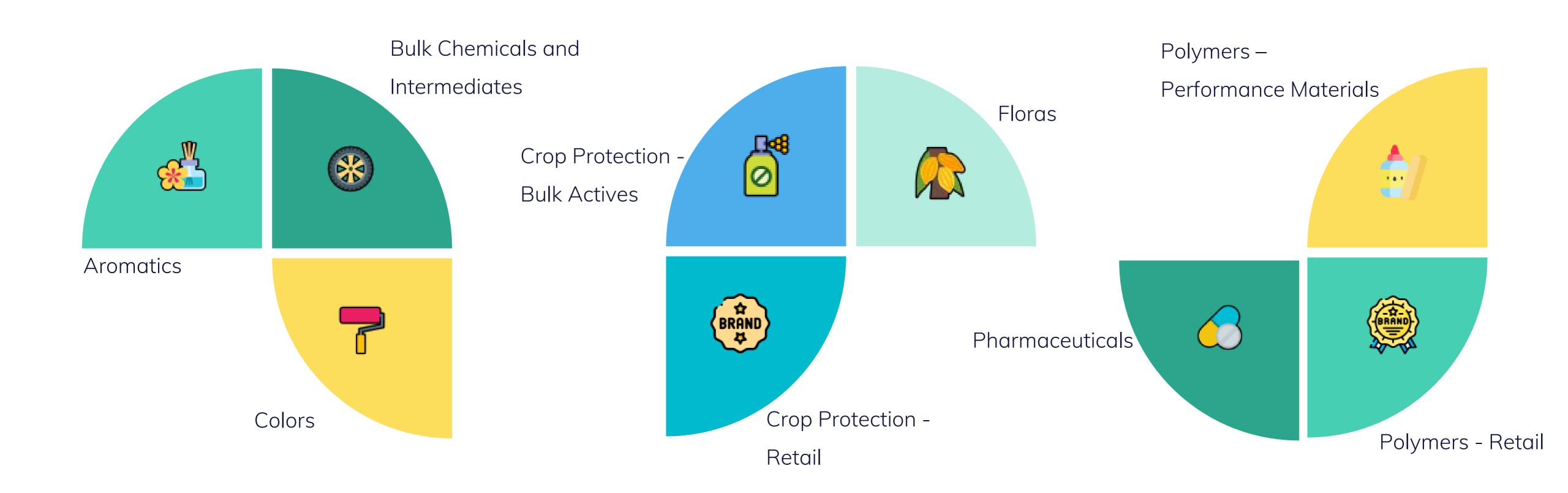








Businesses







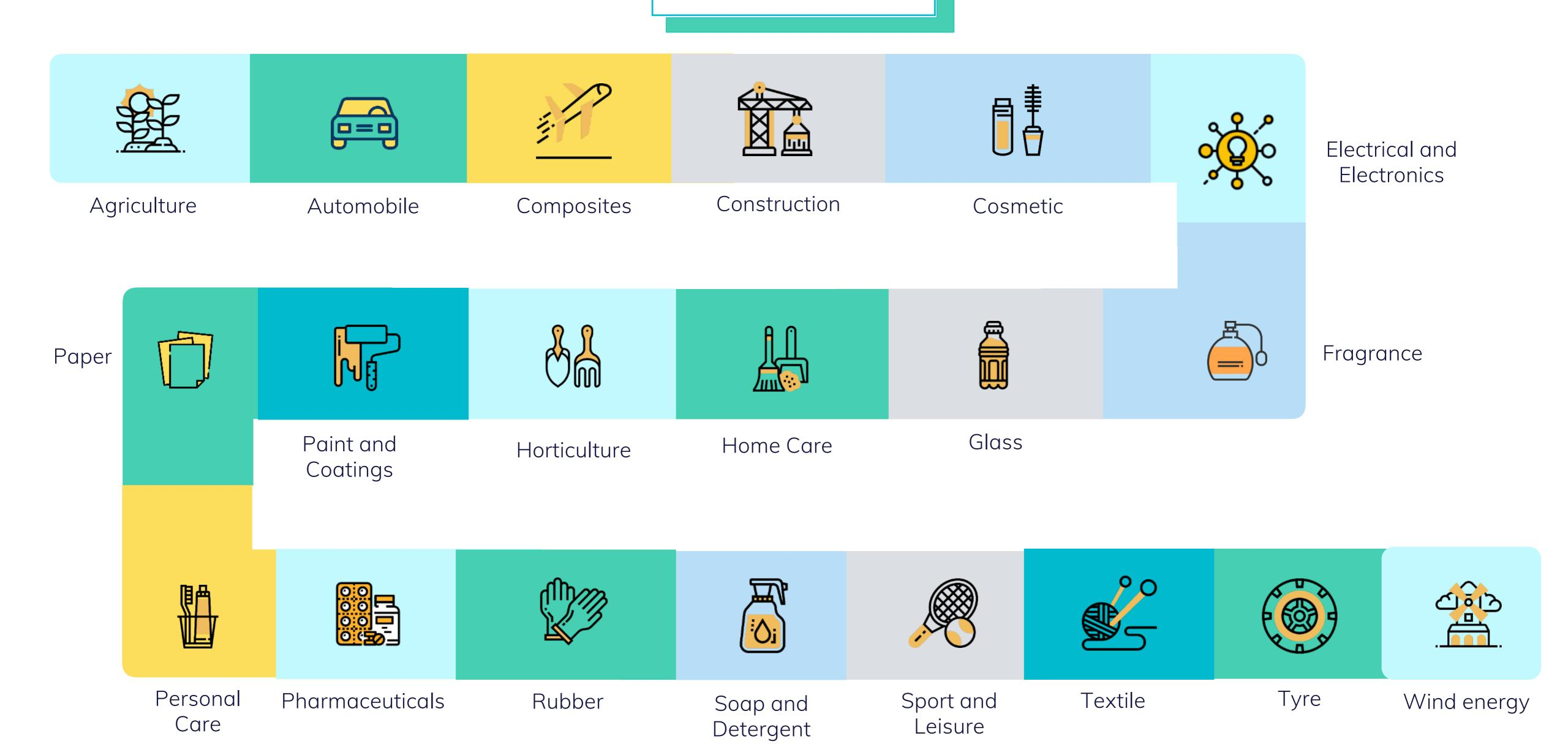
Joint ventures

| Partner | Joint venture company | Holding % | Period | Product Product group(s) | | |
|-------------------------|-----------------------|-----------|-------------|--|--|--|
| American Cyanamid | Cyanamid India | 35 - 65 | 1961 – 1999 | Agrochemicals and pharmaceuticals | | |
| ICI | Atic | 50 - 50 | 1955 – 1995 | Textiles dyes | | |
| Ciba-Geigy | Cibatul | 65 - 35 | 1960 – 1998 | Resins and hardeners | | |
| Government of Rajasthan | ARDPL | 74 - 26 | 2010 | Tissue culture raised date palm plant | | |
| Rudolf | RACL | 50 - 50 | 2011 | Textile chemicals | | |
| Nouryon | Anaven | 50 - 50 | 2017 | Monochloroacetic acid | | |
| | | | | | | |





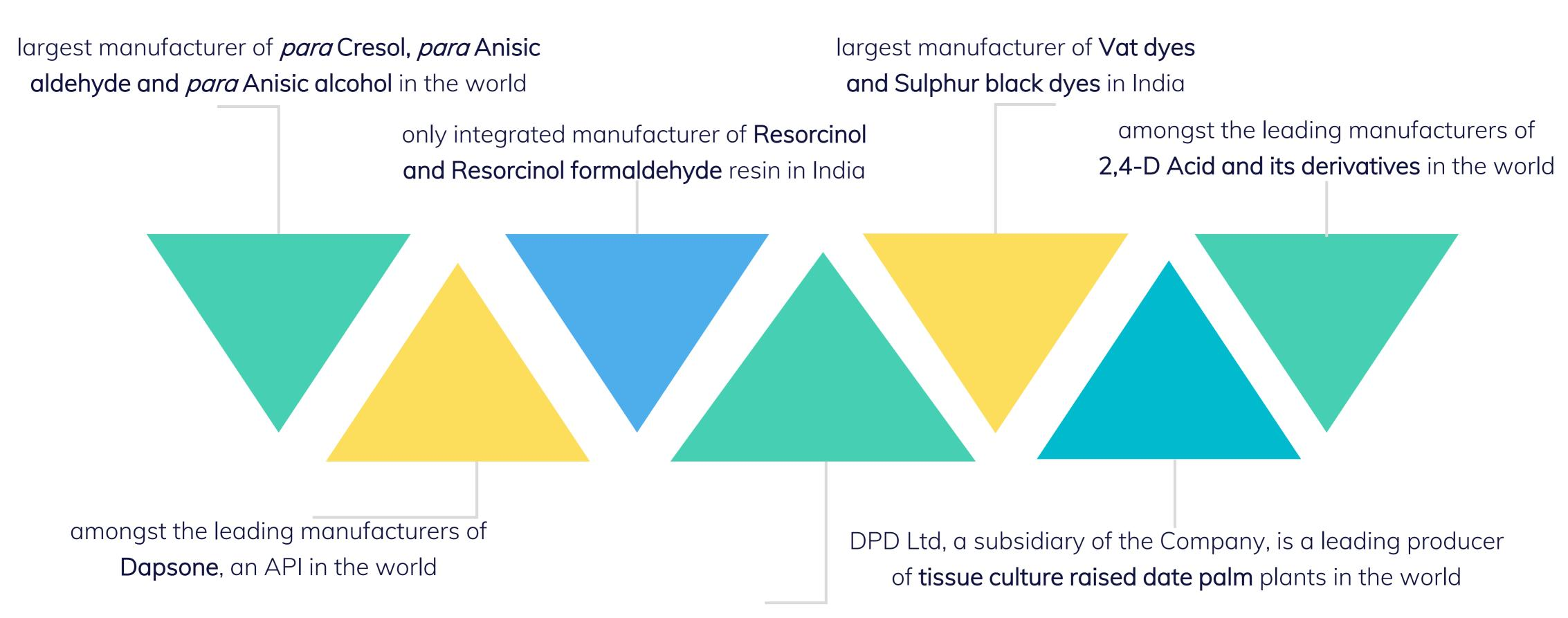
Industries served







Pioneering efforts



largest manufacturer of 3,3'-Diaminodiphenyl sulfone and 4,4'-Diaminodiphenyl sulfone in the world





Profit and loss (consolidated)

| Particulars | Q2 FY 23 | Q2 FY 22 | YoY (%) | Q1 FY 22 | QoQ (%) | H1 FY23 | H1 FY22 | YoY (%) |
|-------------|-------------|-------------|------------|-------------|------------|------------|------------|------------|
| Revenue | 1,487 | 1,250 | 19% | 1,477 | 1% | 2,964 | 2,330 | 27% |
| EBIDTA | 253 | 241 | 5% | 270 | (6%) | 523 | 509 | 3% |
| EBIDTA % | 17% | 19% | (2%) | 18% | (1%) | 18% | 22% | (4%) |
| PBT | 202 | 196 | 3% | 221 | (8%) | 424 | 418 | 1% |
| PBT % | 14% | 16% | (2%) | 15% | (1%) | 14% | 18% | (4%) |
| PAT | 148 | 146 | 1% | 163 | (9%) | 312 | 311 | 0% |
| PAT % | 10% | 12% | (2%) | 11% | (1%) | 11% | 13% | (3%) |
| EPS | 51 | 50 | 3% | 56 | (8%) | 107 | 106 | 1% |





Balance sheet (consolidated)

| Particulars | September 30, 2022 | March 31, 2022 | | | |
|---------------------------|--------------------|----------------|--|--|--|
| Fixed asset | 2,363 | 2,037 | | | |
| Other non-current assets | 960 | 980 | | | |
| Total non-current assets | 3,323 | 3,017 | | | |
| Inventories | 952 | 864 | | | |
| Trade receivables | 980 | 989 | | | |
| Current investments | 205 | 550 | | | |
| Other current assets | 334 | 286 | | | |
| Total current assets | 2,471 | 2,689 | | | |
| Total assets | 5,794 | 5,706 | | | |
| Equity share capital | 30 | 30 | | | |
| Other equity | 4,569 | 4,430 | | | |
| Total equity | 4,599 | 4,460 | | | |
| Non current liabilities | 225 | 248 | | | |
| Trade payables | 653 | 635 | | | |
| Other current liabilities | 317 | 363 | | | |
| Total current liabilities | 970 | 998 | | | |
| Total liabilities | 5,794 | 5,706 | | | |





Segment financials (consolidated)

| Particulars | Performance and Other Chemicals | | Life Science Chemicals | | | Others | | | Un-allocable | | | |
|-------------|------------------------------------|-------|------------------------|-------|-------|---------|-------|-------|--------------|-------|-------|---------|
| | FY 23 | FY 22 | YoY (%) | FY 23 | FY 22 | YoY (%) | FY 23 | FY 22 | YoY (%) | FY 23 | FY 22 | YoY (%) |
| Revenue | 2,048 | 1,680 | 22% | 1,059 | 700 | 51% | 21 | 34 | (42%) | _ | _ | _ |
| PBT | 203 | 299 | (32%) | 221 | 82 | 169% | (2) | 10 | (124%) | 3 | (19) | (94%) |
| PBT% | 10% | 18% | (8%) | 21% | 12% | 9% | (12%) | 29% | (40%) | _ | _ | - |
| Assets | 3,231 | 2,497 | 29% | 1,314 | 1,079 | 22% | 168 | 144 | 18% | 1,081 | 1,584 | (32%) |
| Liabilities | 615 | 546 | 13% | 344 | 224 | 53% | 30 | 37 | (18%) | 206 | 215 | (4%) |

- High revenue growth in both the reporting segments due to good demand and better price realisation.
- High energy cost and falling selling prices have impacted profitability of Performance and Other Chemicals.
- Better price realisation in Crop protection sub-segment have improved the profitability in Life Science Chemicals.





Serving the society

Empowerment



Empowerment of women through Atul Uttara - self help group project

- formed nine SHGs with 121 women
- linked 261 women with government schemes
- supported 477 women of 40 SHGs resulting in their collective savings of ₹ 1.72 lakhs

Relief



Community based rehabilitation for children with disabilities

- provided intensive care and training kits to 18 children with disabilities and training to their parents
- helped them to avail benefits of Niramya policy and pension scheme
- conducted survey in nine villages, identified 98 adults with disabilities to link them with the relevant government schemes





Serving the society

Conservation



An initiative for a circular economy:

Ujjwal Atul - solid waste management project

- initiated waste management projects in Atar and Hanmatmal villages
- conducted door to door awareness drive in Haria, Atar and Hanmatmal villages
- participated in cleaning of five beaches and Umarsadi village and prevented dumping of 2,948 kg in landfill



Conservation of natural resources

Conserved 1,26,592 cum (12.6 cr L) of water and 288 ton of soil in the first monsoon season through 464 varied structures built in and around Atul village.





Serving the society

Accolades





Kalyani Shala and Atul Vidyalaya were awarded the Swachh Vidyalaya Puraskar 2022





Atul diary

New product launch | Business update

RE Filed a product patent titled - A Synergistic Ternary Fungicidal Composition • Develope MD dyes Polymers - Retail

Developed new process for application of Vat MD dyes on cotton knit fabrics

Colors

 Directorate General of Trade Remedies, Ministry of Commerce, Government of India has initiated investigation for anti-dumping concerning import of Sulphur Black originating in or exported from China PR based on an application filed by Atul Ltd before the designated authority

- Launched Lapox Tightseal also known as PTFE tape | teflon tape or plumber's tape, commonly used in sealing plumbing pipe threads
- Launched Polygrip PU 2 (TF): toluene-free grade, premium polyurethane adhesive for footwear applications





Atul diary


Accreditation | Certification



Received a score of 70 in sustainable procurement in Ecovadis rating and was amongst the top 3% companies in the world to have received this advanced sustainability performance score.



Commercial team won the Best Supply Chain Strategy Award 2022 at the 14th Edition Express Logistics and Supply Chain Leadership Awards 2022 awarded by Kamikaze B2B Media. This award is presented annually considering market presence, sustainable procurement initiatives, relationship with suppliers, supply chain structures, consistency, support, coverage and sufficiency.




Bulk Chemicals and Intermediates Business received a certificate of recognition from J K Tyres for participating in their material safety event.





Atul diary

Exhibitions | Events





MEET AT AGRA 2022



IFEAT 2022

InCosmetics 2022






Our brands







synthetic rubber and PU adhesives











Our brands



insecticides

herbicides

bio-stimulants

fungicides











Contact us





Facebook

Atul Ltd
Atul 396 020, Gujarat
India
investors@atul.co.in | (+91 2632) 230000

